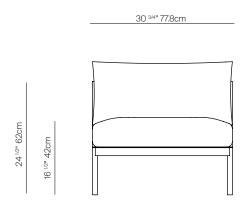
# GREENWICH

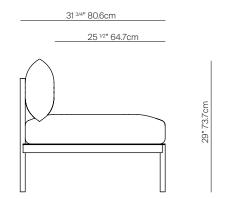
by Mario Ruiz



#### **ARMLESS SECTIONAL 1 SEATER**

832322





#### **SPECIFICATIONS**

 Width:
 30 3/4"
 77.8 cm

 Depth:
 31 3/4"
 80.6 cm

 Height:
 29"
 73.7 cm

 Seat height:
 16 1/2"
 42 cm

COM: 3.5 yds

\*COM based on 54" wide no repeat fabric.

## **MATERIALS**

Frame: Powder coated aluminum.

Cushion Foam: Made of HR (High Resiliency) foam with Dacron wrap incased in a nonwoven UV stabilized waterproof sonic welded fabric.


Cushion Fabric: COM/ Outdoor Canvas Grade A / Luxury

Grade B Fabric options.

(Reference Fabric Specification Sheet)
Throw Pillows Available: Outdoor Polyfill.

Furniture Cover Available.

#### **FINISHES**



**ALUMINUM** 

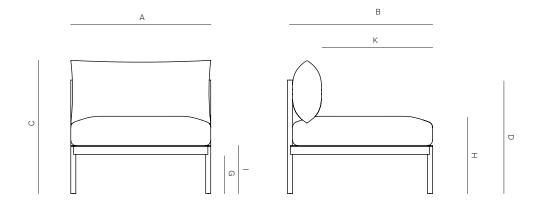
TRHOW PILLOWS SOLD SEPARATELY MOQ APPLIED ON CERTAIN FINISHES



danaoliving.com

## ARMLESS SECTIONAL 1 SEATER

832322



| MEASURES<br>INCH<br>CM     | OVERALL<br>WIDTH | OVERALL<br>DEPTH | OVERALL<br>HEIGHT WITH<br>CUSHIONS | OVERALL<br>FRAME<br>HEIGHT | ARM<br>HEIGHT | ARM<br>WIDTH | FOOT<br>HEIGHT | SEAT<br>HEIGHT WITH<br>CUSHIONS | FRAME<br>SEAT<br>HEIGHT | INSIDE<br>SEAT<br>WIDTH | INSIDE<br>SEAT<br>DEPTH |
|----------------------------|------------------|------------------|------------------------------------|----------------------------|---------------|--------------|----------------|---------------------------------|-------------------------|-------------------------|-------------------------|
| DESCRIPTION                | А                | В                | С                                  | D                          | Е             | F            | G              | Н                               | I                       | J                       | K                       |
| ARMLESS SECTIONAL 1 SEATER | 30 3/4           | 31 3/4           | 29                                 | 24 3/4                     | -             | -            | 8 1/2          | 16 1/2                          | 10 1/4                  | -                       | 25 1/2                  |
| SKU# 832322                | 77.8             | 80.6             | 73.7                               | 63                         | -             | -            | 21.4           | 42                              | 26.2                    | -                       | 64.7                    |

| MEASURES<br>INCH<br>CM     | # OF BACK<br>CUSHIONS | # OF SEAT<br>CUSHIONS | COM CUSHIONS<br>YARDS<br>METERS | DIAGONAL<br>CLEARANCE | FURNITURE<br>WEIGHT<br>LBS<br>KGS | TOTAL PIECES<br>IN A BOX | BOXED<br>WEIGHT<br>LBS<br>KGS | CUBE |
|----------------------------|-----------------------|-----------------------|---------------------------------|-----------------------|-----------------------------------|--------------------------|-------------------------------|------|
| DESCRIPTION                |                       |                       |                                 | L                     |                                   |                          |                               |      |
| ARMLESS SECTIONAL 1 SEATER | 1                     | 1                     | 3 1/2                           | 40 1/4                | 28                                | 1                        | 66                            | 18.8 |
| SKU# 832322                | 1                     | 1                     | 2.9                             | 102.3                 | 12                                | 1                        | 29                            |      |