




DINING ARM CHAIR 042.2101

21 ^{3/4}" 55cm 17 ^{1/4}" 43.5cm

17 3/4" 44.8cm

22 1/4" 56.8cm



311/2" 80.2cm

SPECIFICATIONS

Width:	22 1/4"	56.8 cm
Depth:	21 3/4"	55 cm
Height:	31 1/2"	80.2 cm
Seat height:	17 3/4"	44.8 cm

Seat height *with 20" 50.8 cm

COM: 1.5 yds

MATERIALS

Frame: Premium grade teak wood.

Weave: Synthetic all-weather weave.

Cushion foam: Made of HR (high resilency) foam with Dacron wrap incased in a nonwoven UV stabilized waterproof sonic welded fabric.


Cushion fabric: COM/Outdoor Canvas Grade A / Grade B

Fabric options.

Furniture cover available.

TRHOW PILLOWS SOLD SEPARATELY

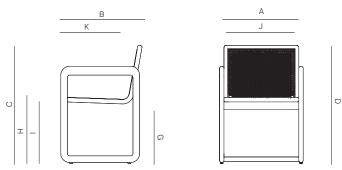
FINISHES



TEAK WEAVE



DINING ARM CHAIR 042.2101



MEASURES INCH CM	OVERALL WIDTH	OVERALL DEPTH	OVERALL HEIGHT WITH CUSHIONS	OVERALL FRAME HEIGHT	ARM HEIGHT	ARM WIDTH	FOOT HEIGHT	SEAT HEIGHT WITH CUSHIONS	FRAME SEAT HEIGHT (FLOOR TO FRAME)	INSIDE SEAT WIDTH	INSIDE SEAT DEPTH
DESCRIPTION	А	В	С	D	E	F	G	Н	I	J	K
DINING ARM CHAIR	22 1/4	21 3/4	32	31 1/2	26	11/4	14 1/2	20	17 3/4	20	18
SKU# 042.2101	56.8	55	81.2	80.2	66	3	36.5	50.8	45	50.8	45.7

MEASURES INCH CM	# OF BACK CUSHIONS	# OF SEAT CUSHIONS	COM YARDS METERS	DIAGONAL CLEARANCE	FURNITURE WEIGHT LBS KGS	TOTAL PIECES IN A BOX	BOXED WEIGHT LBS KGS	CUBE
DESCRIPTION				L				
DINING ARM CHAIR	-	-	1.5	31 1/4	29.32	1	33.18	13.3
SKU# 042.2101				79.4	13.30	1	15.05	

TRHOW PILLOWS SOLD SEPARATELY

